



Internal layouts are illustrative only.

06	SM	FM	SL	13/04/13	General Update
05	SM	FM	SL	10/04/13	General Update
04	SM	FM	SL	25/03/13	Formal Issue
03	SM	FM	SL	20/03/13	General Update
02	SM	FM	SL	11/03/13	General Update
01	SM	FM	SL	04/03/13	First Drawn
Rev	Ву	Chkd	Apprvd	Date	Description
_					

Transport for London

studiodareARCHITECTS



Halcrow

NORTHERN LINE EXTENSION TO BATTERSEA PLANNING DIRECTION DRAWINGS

NINE ELMS STATION


BASEMENT 02 LEVEL

Suitability:	FOR	MAL ISSUE TO CLIENT
Drawn by:	SM	Date: 10/04/13

Checked by: FM Date: 10/04/13 Approved by: SL Date: 10/04/13

Drawing Scale: 1:250 @ A1 or 1:500 @ A3

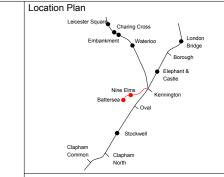
Drawing No.:
GRNLEB-SDA-ST-XX-DR-ARC-42503 Revision:
06




PLANNING DIRECTION DRAWING NUMBER 30

PLANTROOMS











Internal layouts are illustrative only.

06	SM	FM	SL	13/04/13	General Update
05	SM	FM	SL	10/04/13	General Update
04	SM	FM	SL	25/03/13	Formal Issue
03	SM	FM	SL	20/03/13	General Update
02	SM	FM	SL	11/03/13	General Update
01	SM	FM	SL	04/03/13	First Drawn
Rev	Ву	Chkd	Apprvd	Date	Description

Transport for London

studiodareARCHITECTS

Yalcrow

NORTHERN LINE EXTENSION TO BATTERSEA PLANNING DIRECTION DRAWINGS

NINE ELMS STATION

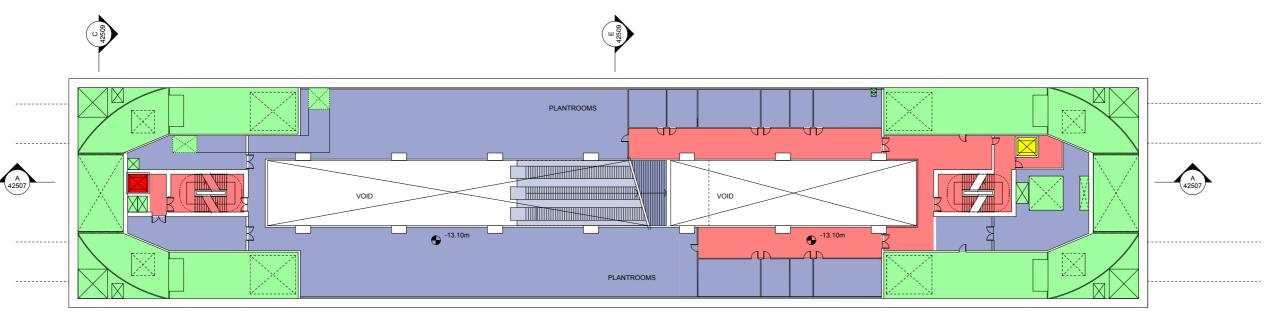
BASEMENT 03 LEVEL

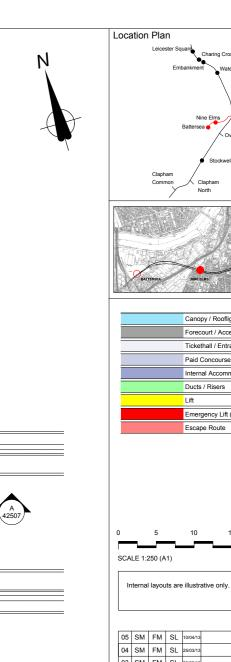
S4	FOR	MAL ISSUE TO C	LIEN
Drawn by:	SM	Date: 10/04/13	

Checked by: FM Date: 10/04/13 Approved by: SL Date: 10/04/13
Drawing Scale: 1:250 @ A1 or 1:500 @ A3

Drawing No.:
GRNLEB-SDA-ST-XX-DR-ARC-42504 Revision: 06







05	SM	FM	SL	10/04/13	General Update
04	SM	FM	SL	25/03/13	Formal Issue
03	SM	FM	SL	20/03/13	General Update
02	SM	FM	SL	11/03/13	General Update
01	SM	FM	SL	04/03/13	First Drawn
Rev	Ву	Chkd	Apprvd	Date	Description

Canopy / Rooflight Forecourt / Access Tickethall / Entrance Paid Concourse

Ducts / Risers

Escape Route

Emergency Lift (plant replaceme

Transport for London

studiodareARCHITECTS

Halcrow

NORTHERN LINE EXTENSION TO BATTERSEA PLANNING DIRECTION DRAWINGS

NINE ELMS STATION

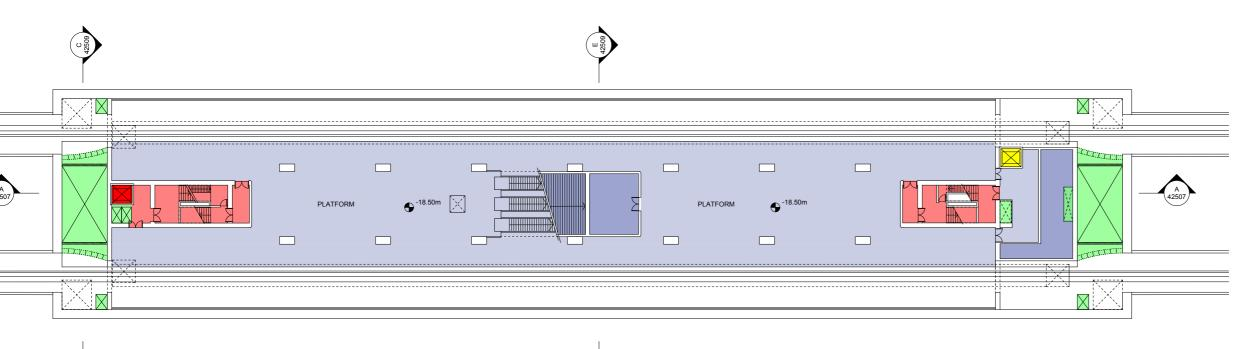
PLATFORM 04 LEVEL

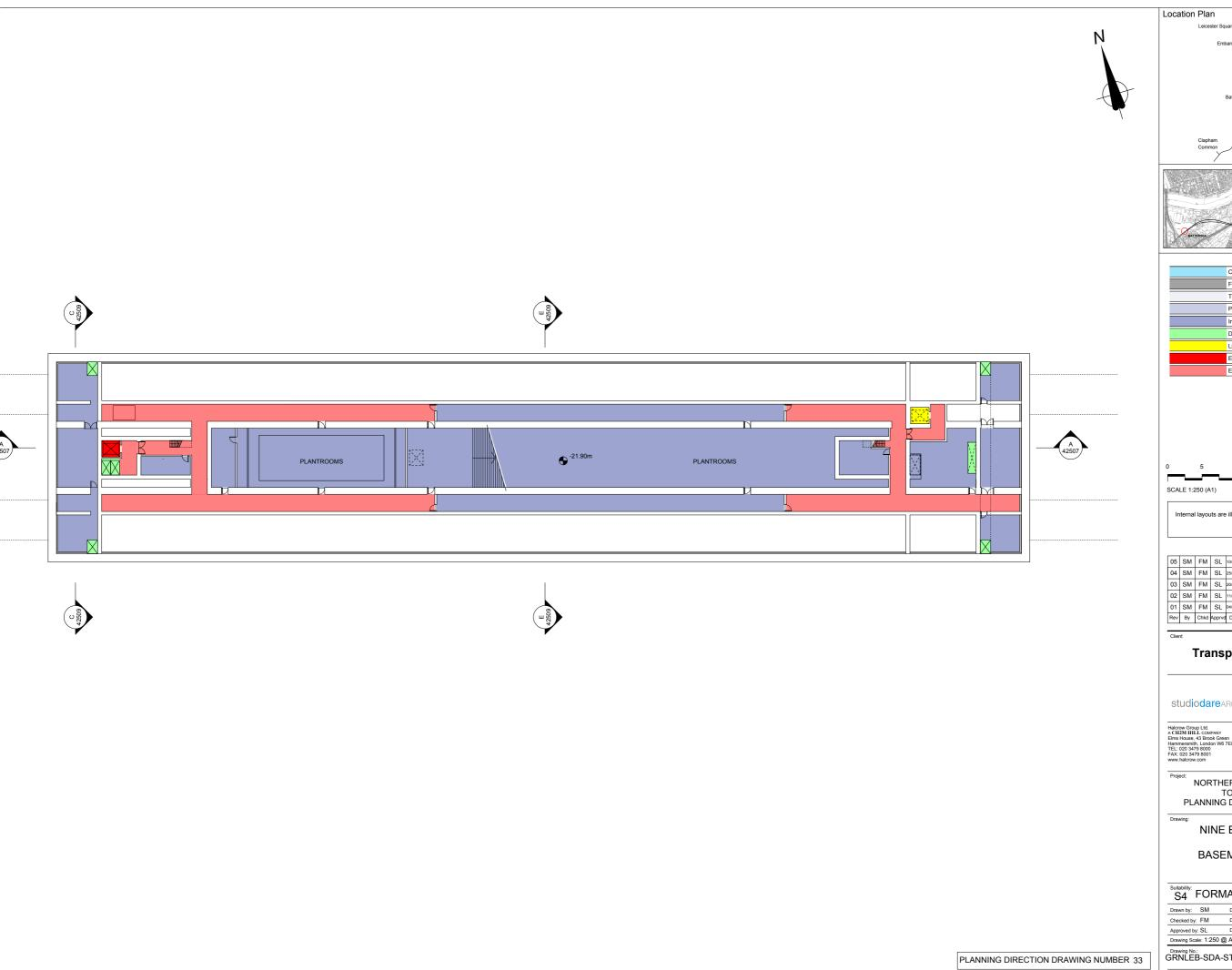
Suitability:	FOR	MAL	ISSUE TO CLIENT
Drawn by:	SM	Date:	10/04/13

Approved by: SL Date: 10/04/13


Drawing Scale: 1:250 @ A1 or 1:500 @ A3

Drawing No.:
GRNLEB-SDA-ST-XX-DR-ARC-42505
Revision:
05











Internal layouts are illustrative only.

05	SM	FM	SL	10/04/13	General Update
04	SM	FM	SL	25/03/13	Formal Issue
03	SM	FM	SL	20/03/13	General Update
02	SM	FM	SL	11/03/13	General Update
01	SM	FM	SL	04/03/13	First Drawn
Rev	Ву	Chkd	Apprvd	Date	Description

Transport for London

studiodareARCHITECTS



Halcrow

NORTHERN LINE EXTENSION
TO BATTERSEA
PLANNING DIRECTION DRAWINGS

NINE ELMS STATION

BASEMENT 05 LEVEL

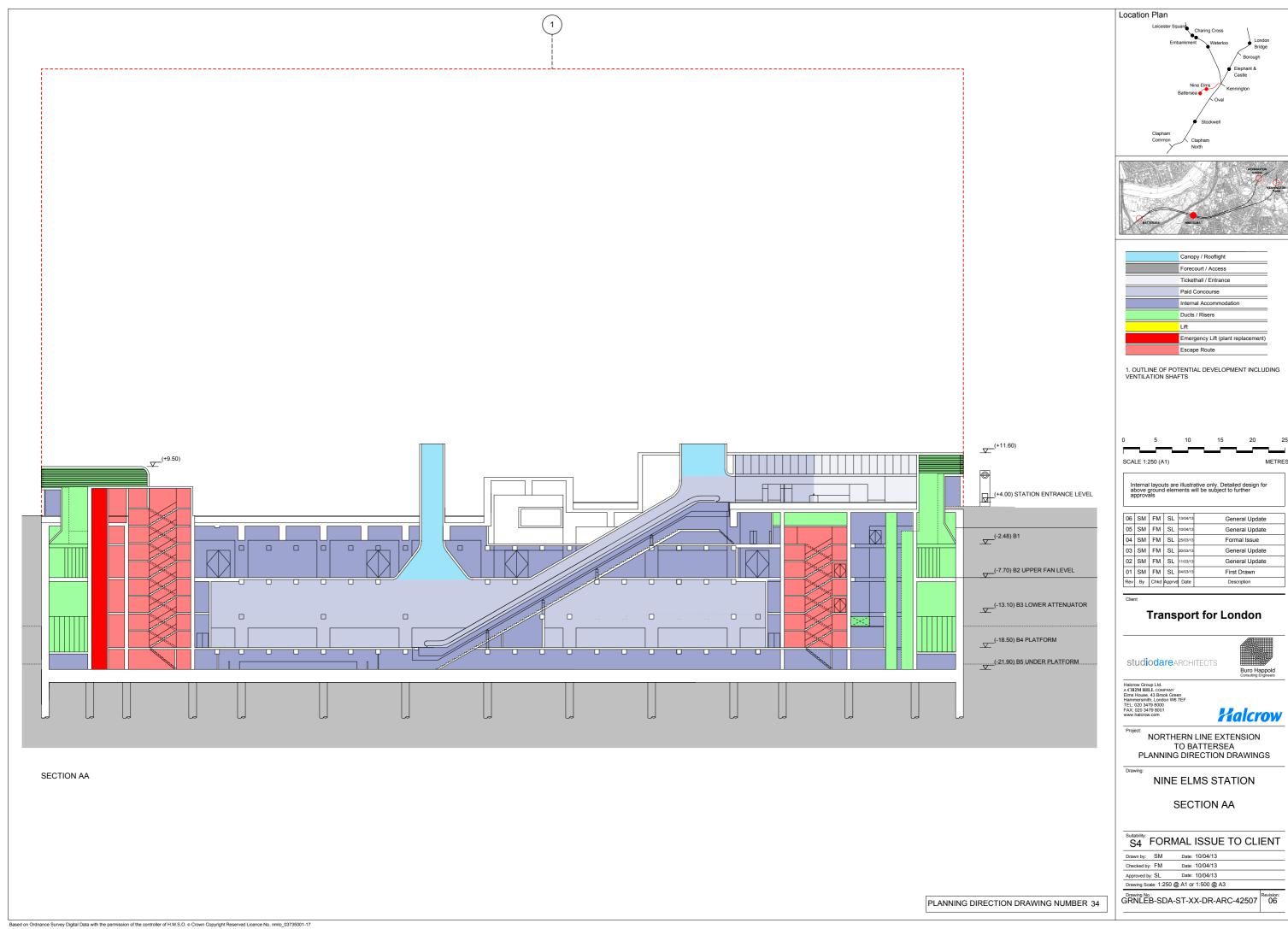
Sultability:	FOF	RMAL	ISSUE T	O CLIENT
Drawn by:	SM	Date:	10/04/13	

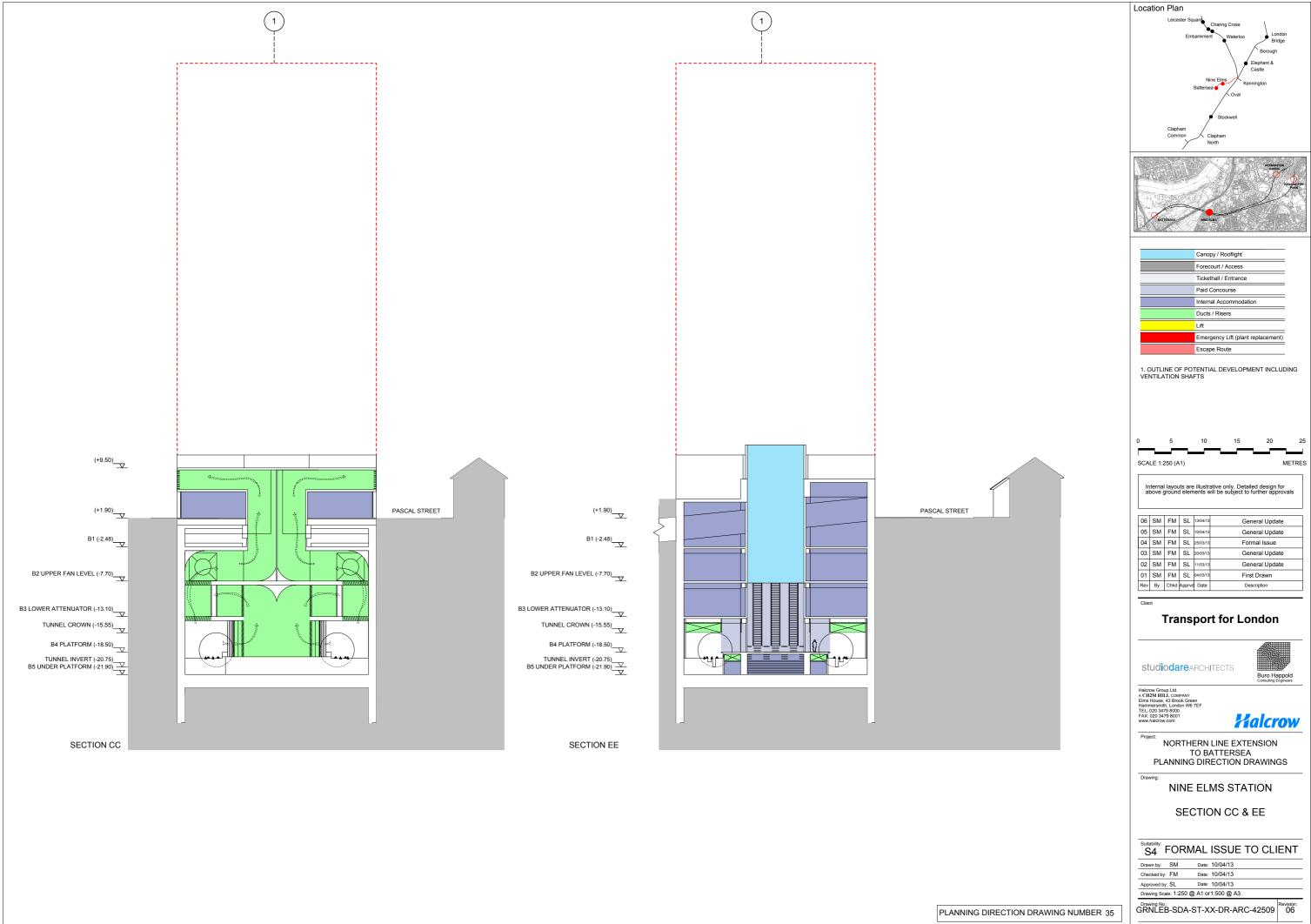
Checked by: FM Date: 10/04/13

Approved by: SL Date: 10/04/13

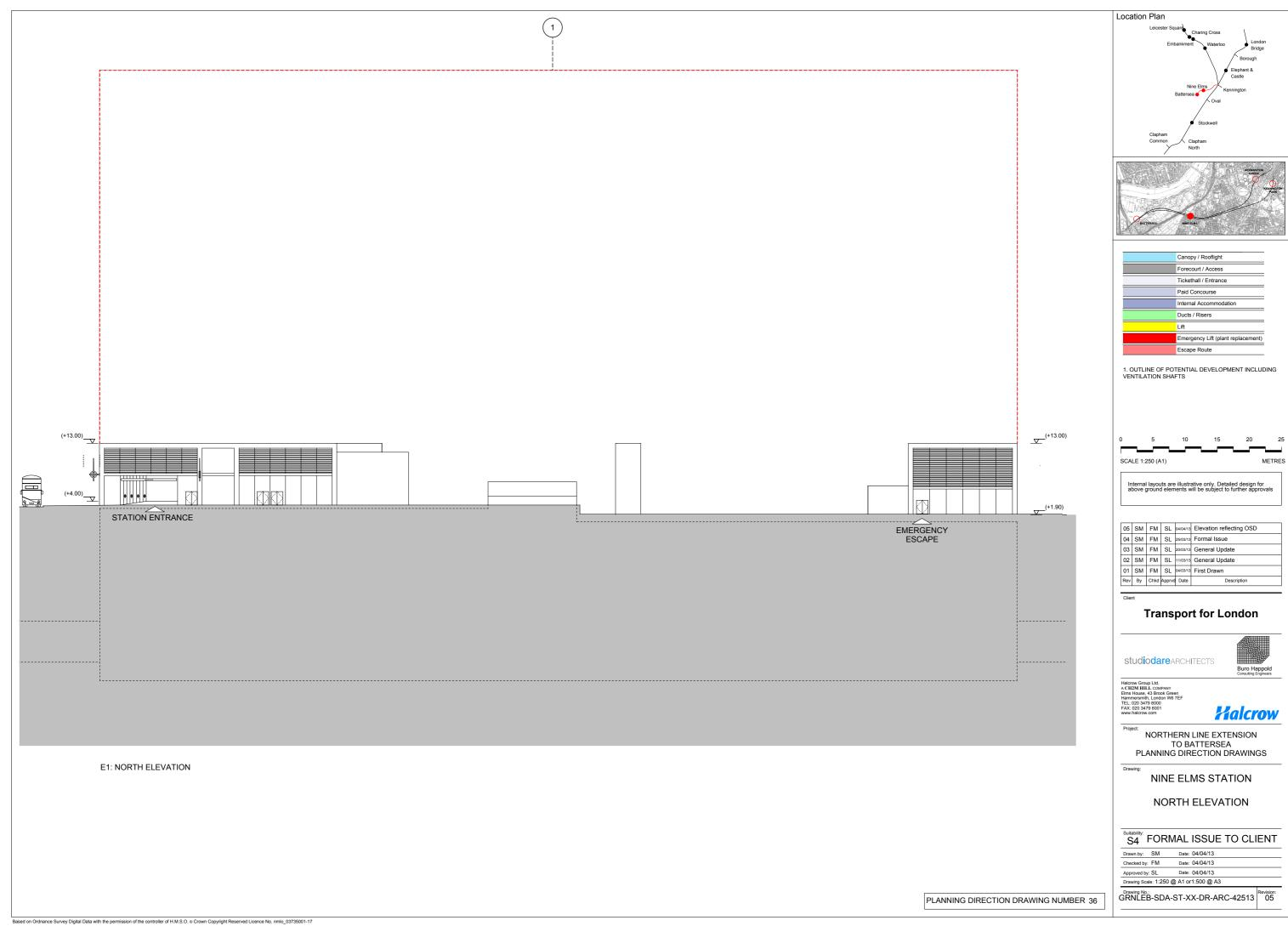
Drawing Scale: 1:250 @ A1 or 1:500 @ A3

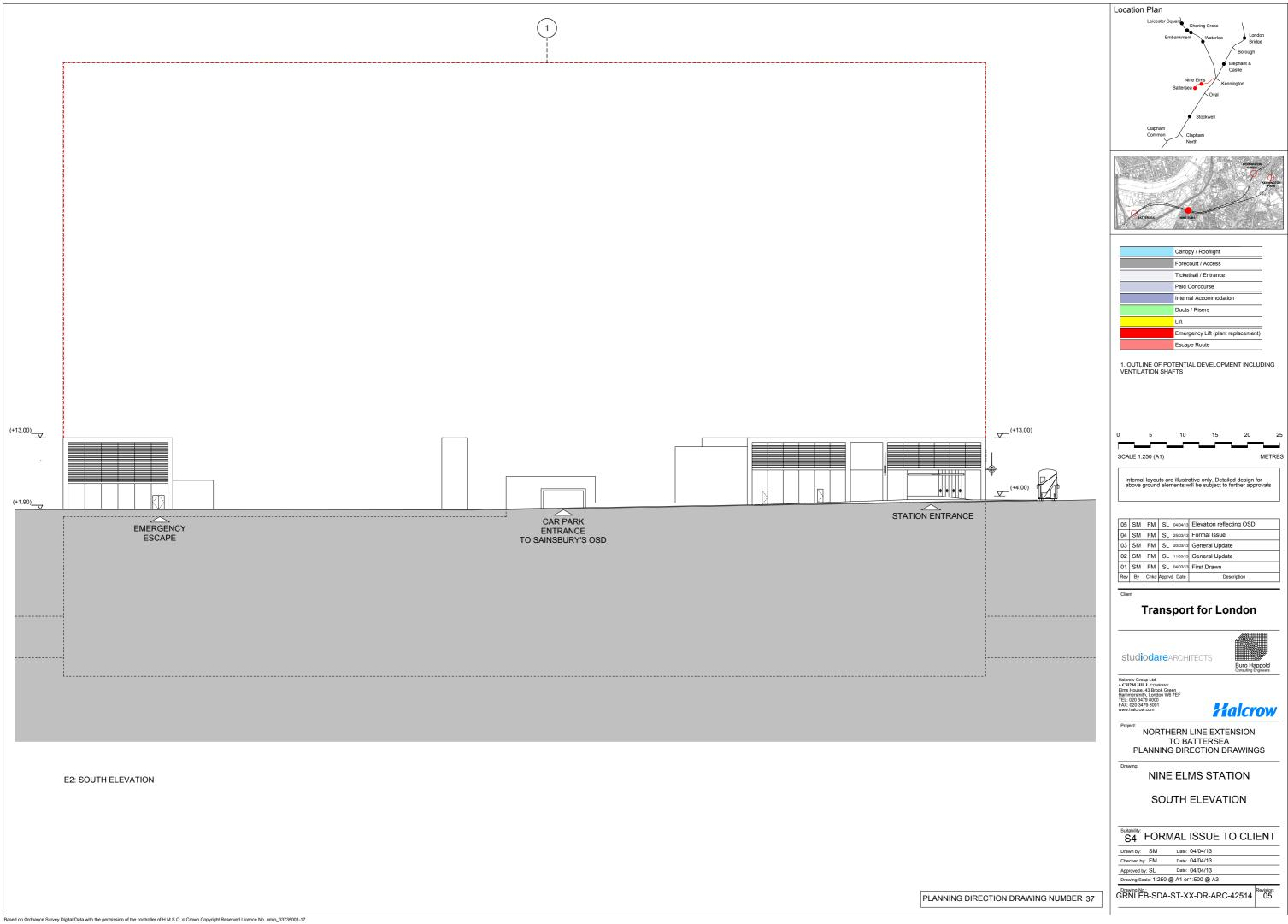
Drawing No.:
GRNLEB-SDA-ST-XX-DR-ARC-42506 Revision: 05

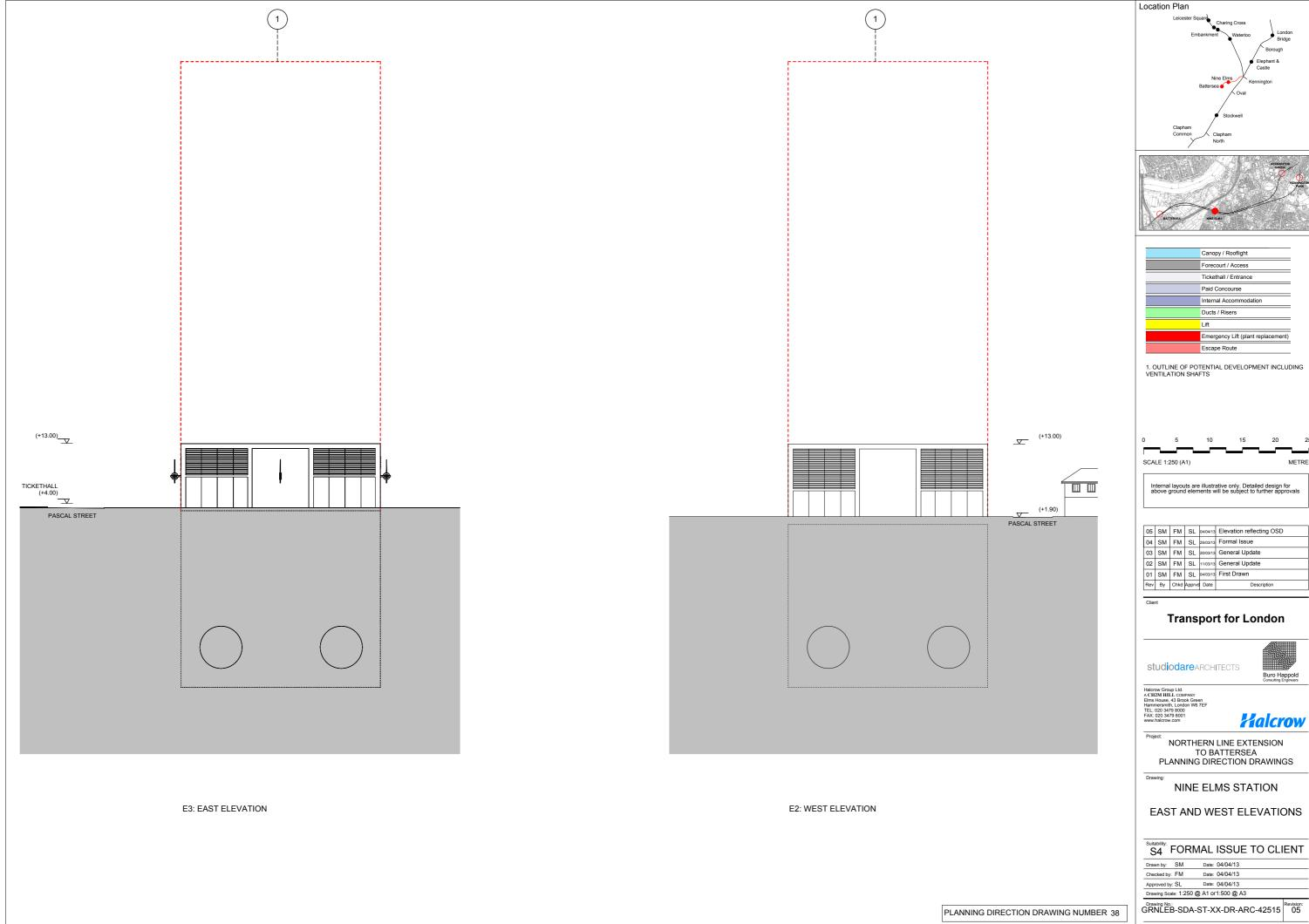





Based on Ordnance Survey Digital Data with the permission of the controller of H.M.S.O. © Crown Copyright Reserved Licence No. nmlo_03735001-17













tevision:

Halcrow

NORTHERN LINE EXTENSION

NORTH ELEVATION

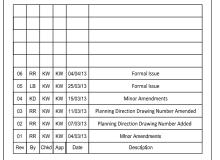
PLANNING DIRECTION DRAWING NUMBER 40



0 5 10 15 20 25 SCALE 1:250 (A1) METRES SCALE 1:500 (A3)

This drawing is illustrative only.
Detailed design will be subject to further approvals.

outline of potential development including ventilation shafts



CI

Transport for London

JOHN MGASLAN + PARTNERS

studiodareARCHITECTS



Halcrow Group Ltd. A CH2M HILL COMPANY Elms House, 43 Brook Green Hammersmith, London W6 7EF TEL: 020 3479 8000 FAX: 020 3479 8001 www.halcrow.com

²⁰¹ **Halcrow**

NORTHERN LINE EXTENSION TO BATTERSEA PLANNING DIRECTION DRAWINGS

Drawing

NINE ELMS

NORTH ELEVATION
WITH ILLUSTRATIVE
OSD

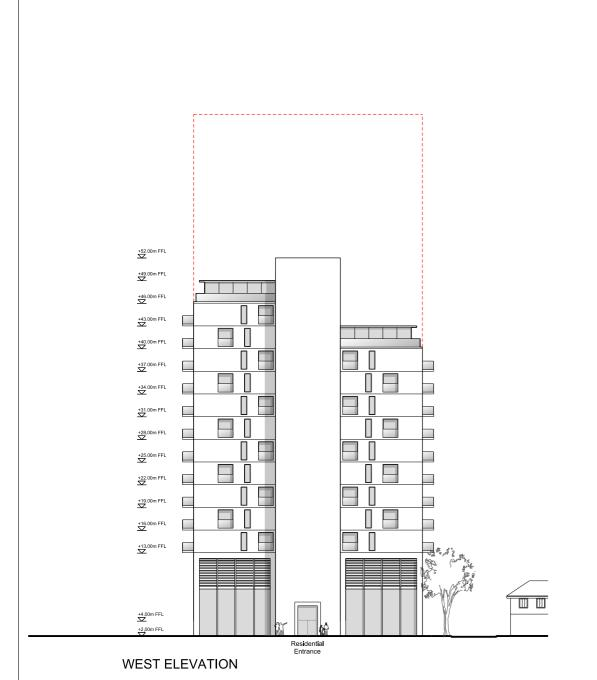
OSD
Sultability:
S4 FORMAL ISSUE TO CLIENT

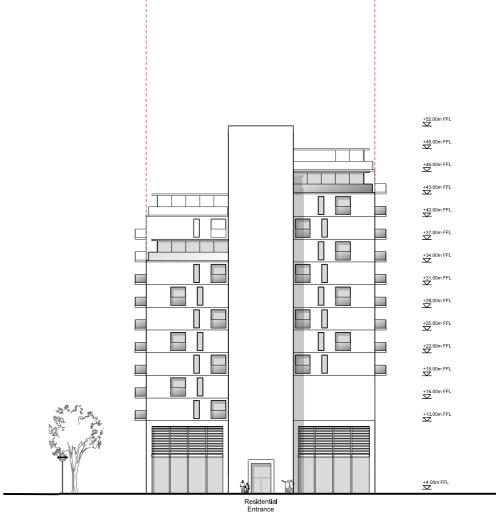
Drawing Scale: 1:250 @ A1 or 1:500 @ A3

Drawing No.:

1453-NE-F000-E-02

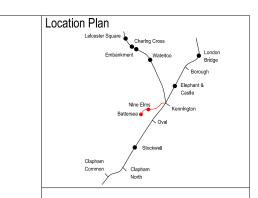
06





EAST ELEVATION

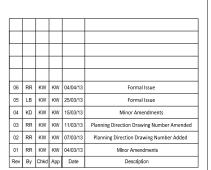
PLANNING DIRECTION DRAWING NUMBER 41



0 5 10 15 20 28 SCALE 1:250 (A1) METRES SCALE 1:500 (A3)

This drawing is illustrative only.
Detailed design will be subject to further approvals.

outline of potential development



Cli

Transport for London

JOHN MGASLAN + PARTNERS

studiodareARCHITECTS



Halcrow Group Ltd.
A CH2M HILL COMPANY
Elms House, 43 Brook Green
Hammersmith, London W6 7EF
TEL: 020 3479 8000
FAX: 020 3479 8001

Halcrow

NORTHERN LINE EXTENSION TO BATTERSEA PLANNING DIRECTION DRAWINGS

Drawing:

NINE ELMS

WEST AND EAST ELEVATIONS WITH ILLUSTRATIVE OSD

Sultability:
S4 FORMAL ISSUE TO CLIENT

 Drawn by:
 RR
 Date: 19/02/13

 Checked by:
 KW
 Date: 19/02/13

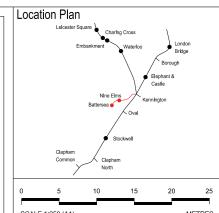
 Approved by:
 HA
 Date: 19/02/13

Drawing Scale: 1:250 @ A1 or 1:500 @ A3

Drawing No.:

1453-NE-F000-E-03







	08	ΥT	KW	НА	27/03/13	Formal issue to client
	07	ΥT	KW	НА	25/03/13	Formal issue
	06	ΥT	KW	НА	21/03/13	Minor amendments
	05	ΥT	KW	НА	14/03/13	Minor amendments
	04	ΥT	KW	НА	11/03/13	Planning direction drawing number amended
	03	ΥT	KW	НА	07/03/13	Planning direction drawing number added
	02	ΥT	KW	НА	04/03/13	Engineering changes and minor amendments
	01	ΥT	KW	НА	27/02/13	Draft
	00	ΥT	KW	НА	19/02/13	Draft
	Rev	Ву	Chkd	Арр	Date	Description

Transport for London

JOHN MCASLAN + PARTNERS

studiodareARCHITECTS



Halcrow Group Ltd.
A CH2M HILL COMPANY
Elms House, 43 Brook Green
Hammersmith, London W6 7EF
TEL: 020 3479 8000
FAX: 020 3479 8001
www.halcrow.com

Halcrow

NORTHERN LINE EXTENSION TO BATTERSEA PLANNING DIRECTION DRAWINGS

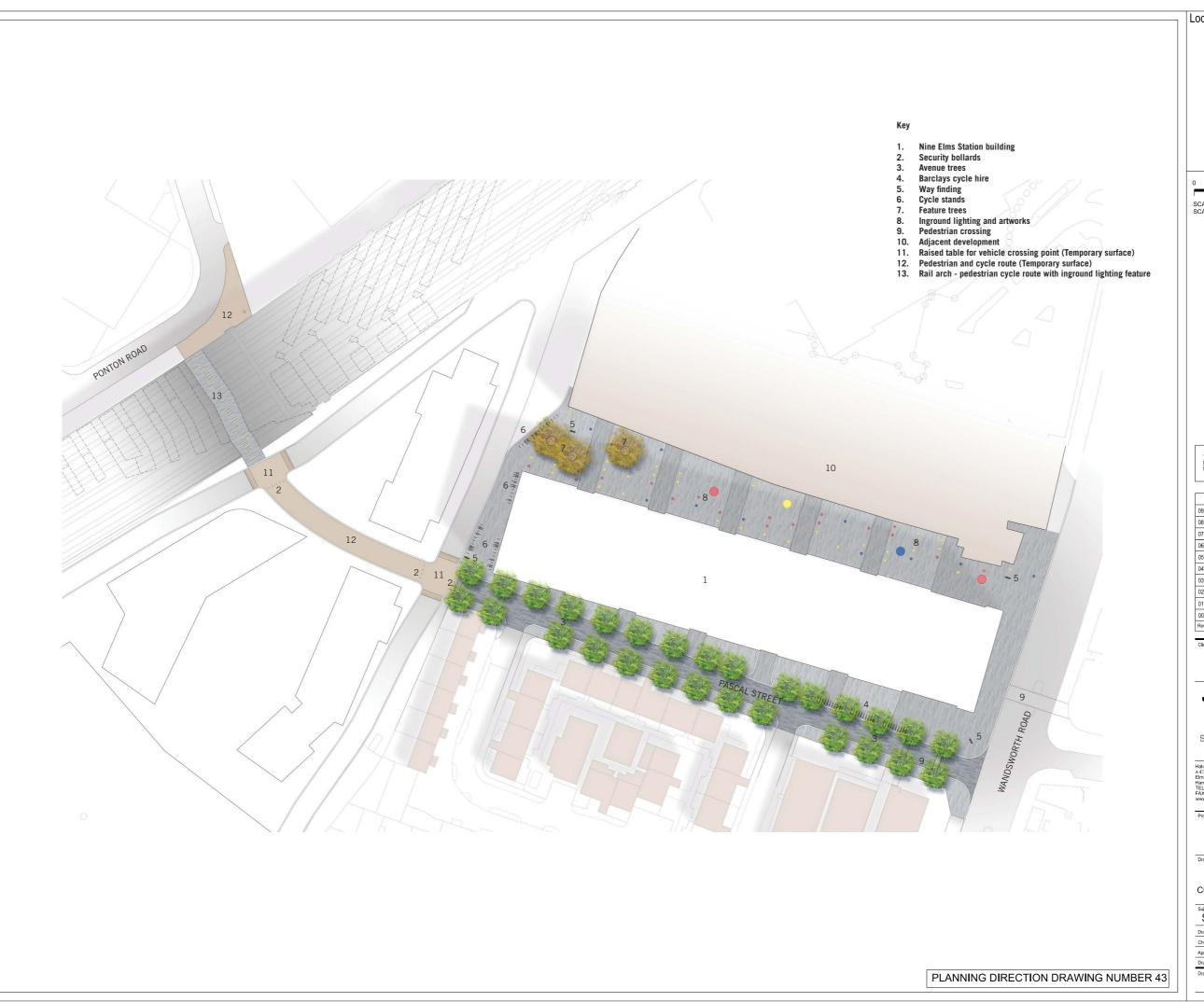
NINE ELMS STATION PROPOSED

Landscape Masterplan

S4	FORMAL ISSUE TO CLIENT							
Drawn by:	KD	Date:	06/02/13					
Checked by:	KW	Date:	06/02/13					

Drawing Scale; 1:250 @ A1 or 1:500 @ A3

1453-NE-G710-P-00





SCALE 1:500(A1) SCALE 1:1000(A3)



	09	ΥT	KW	НА	27/03/13	Formal Issue to client
	08	ΥT	KW	НА	25/03/13	Formal Issue
	07	ΥT	KW	НА	21/03/13	Minor amendments
	06	ΥT	KW	НА	18/03/13	Minor amendments
	05	ΥT	KW	НА	14/03/13	Minor amendments
	04	ΥT	KW	НА	11/03/13	Planning direction drawing number amended
	03	ΥT	KW	НА	07/03/13	Planning direction drawing number added
	02	ΥT	KW	НА	04/03/13	Engineering changes and minor amendments
	01	ΥT	KW	НА	27/02/13	Draft
	00	ΥT	KW	НА	19/02/13	Draft
	Rev	Ву	Chkd	Арр	Date	Description

Transport for London

JOHN MCASLAN + PARTNERS

studiodareARCHITECTS



Halcrow Group Ltd.
A CH2M HILL COMPANY
Elms House, 43 Brook Green
Hammersmith, London W6 7EF
TEL: 020 3479 8000
FAX: 020 3479 8001
www.halcrow.com

Halcrow

NORTHERN LINE EXTENSION TO BATTERSEA PLANNING DIRECTION DRAWINGS

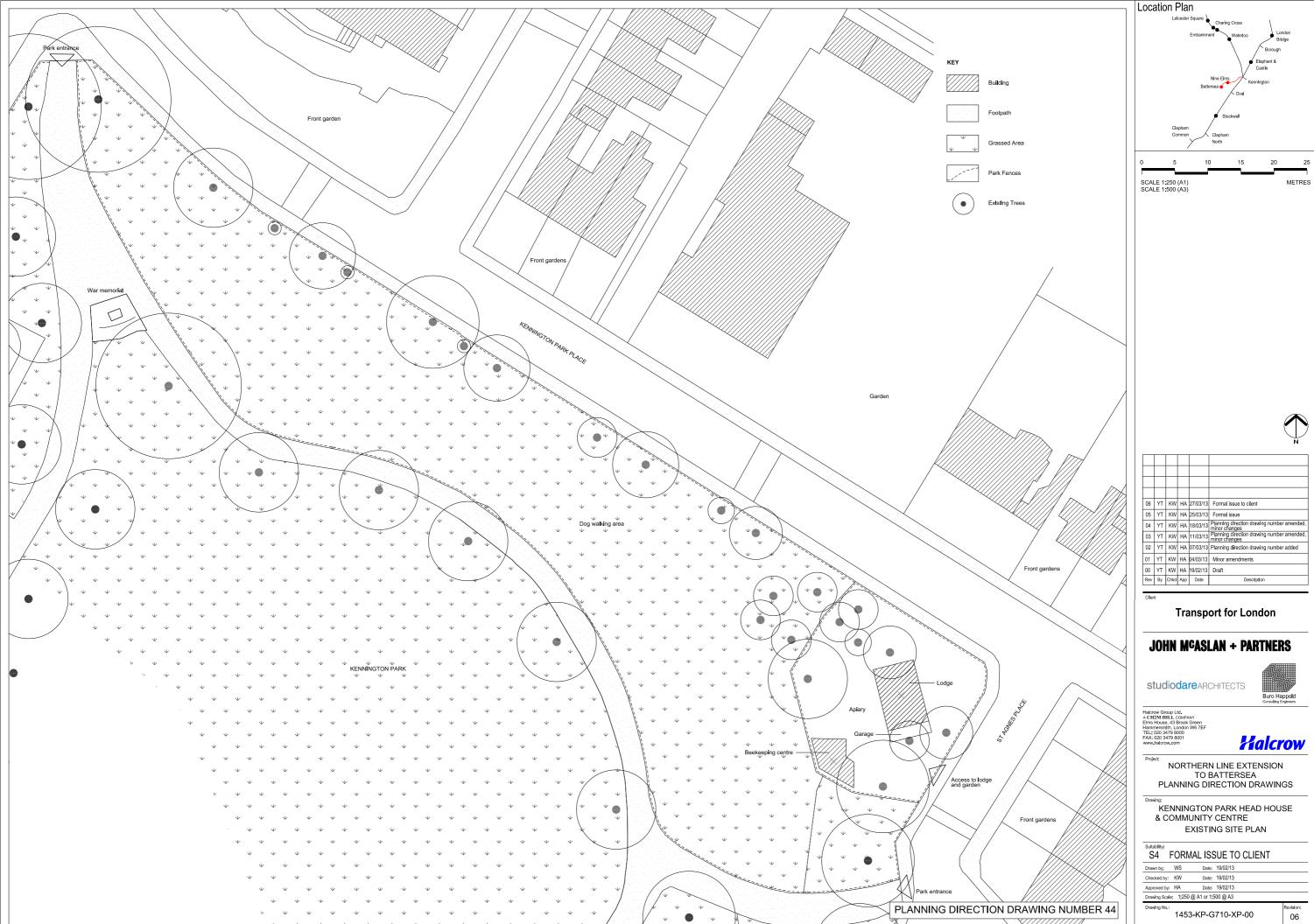
NINE ELMS STATION PROPOSED

CONTEXTUAL LANDSCAPE MASTERPLAN

S4	FORN	MAL ISSUE TO CLIENT	
Drawn by:	KD	Date: 06/02/13	
Chacked by	K/W	Data: 06/02/13	

Approved by: HA Date: 06/02/13
Drawlng Scale: 1:500@A1, 1:1000@A3

1453-NE-G710-P-01



Based on Ordnance Survey Digital Data with the permission of the controller of H.M.S.O. © Crown Copyright Reserved Licence No. nmlo_03735001-17









Local	Lelcester \$	Souare L	\ \ \ '	London Bridge Borough Elephant & Castle	1
	Clapham Common	Battersea	Oval	nIngton	
	2 1:100 (A1) 1:200 (A3)	4	6	8	10 METRES

			_		
04	KD	KW	KW	25/03/13	Formal Issue
03	KD	KW	KW	15/03/13	Planning Direction Drawing Number Amended
02	RR	KW	KW	11/03/13	Planning Direction Drawing Number Amended
01	RR	KW	KW	07/03/13	Planning Direction Drawing Number Added
Rev	Ву	Chkd	App	Date	Description

Cllent

Transport for London

JOHN MGASLAN + PARTNERS

studiodareARCHITECTS



Halcrow Group Ltd.
A CH2M HILL COMPANY
Elms House, 43 Brook Gree
Hammersmith, London W6
TEL: 020 3479 8000
FAX: 020 3479 8001

Halcrow

NORTHERN LINE EXTENSION TO BATTERSEA PLANNING DIRECTION DRAWINGS

KENNINGTON PARK HEAD HOUSE & COMMUNITY CENTRE EXISTING LODGE ELEVATIONS

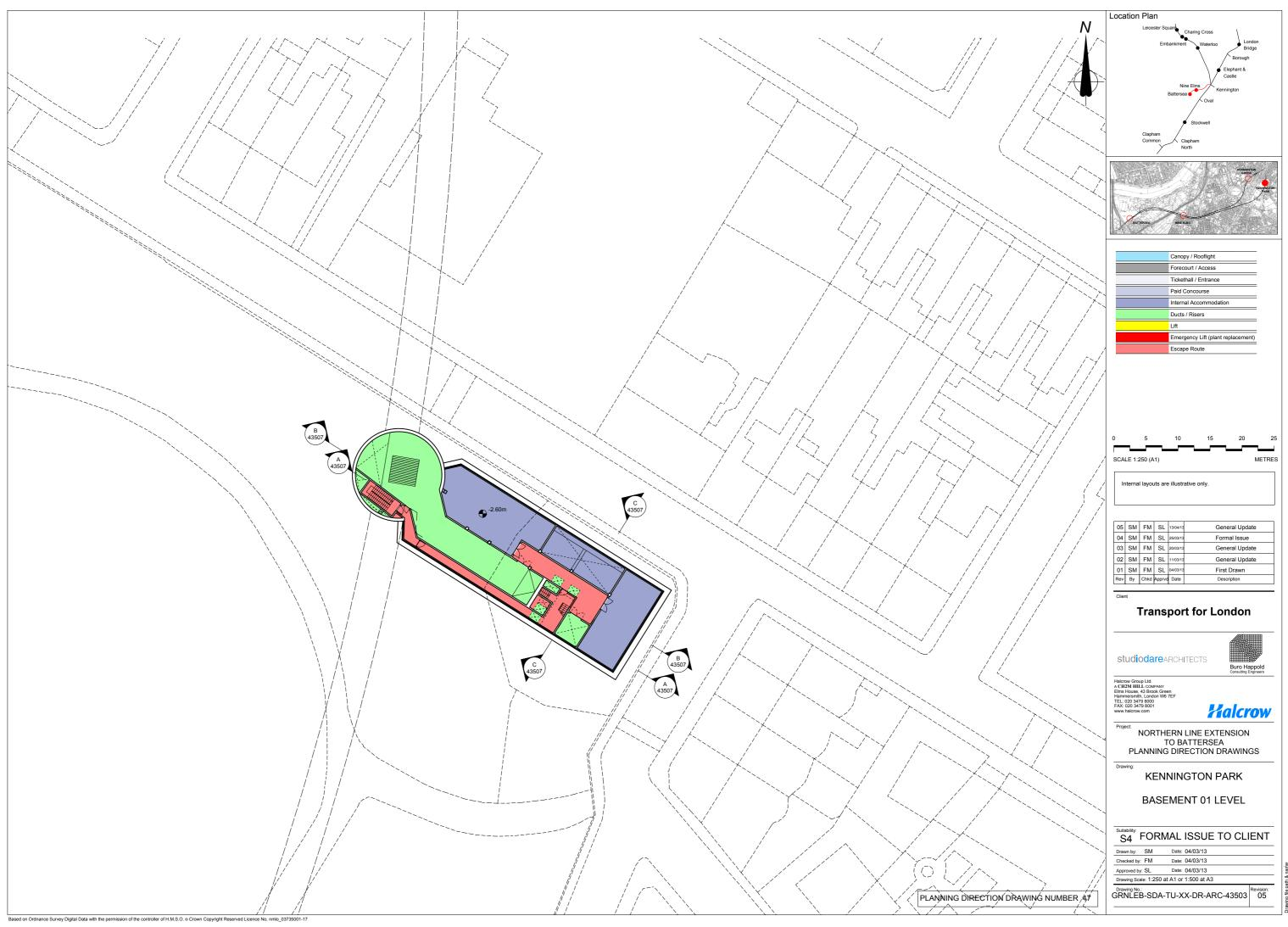
Sultability: S4	FORM	IAL IS	SSUE TO CLIENT
Drawn by:	RR	Date:	08/03/13
Checked by:	KW	Date:	08/03/13
Approved by:	HA	Date:	08/03/13

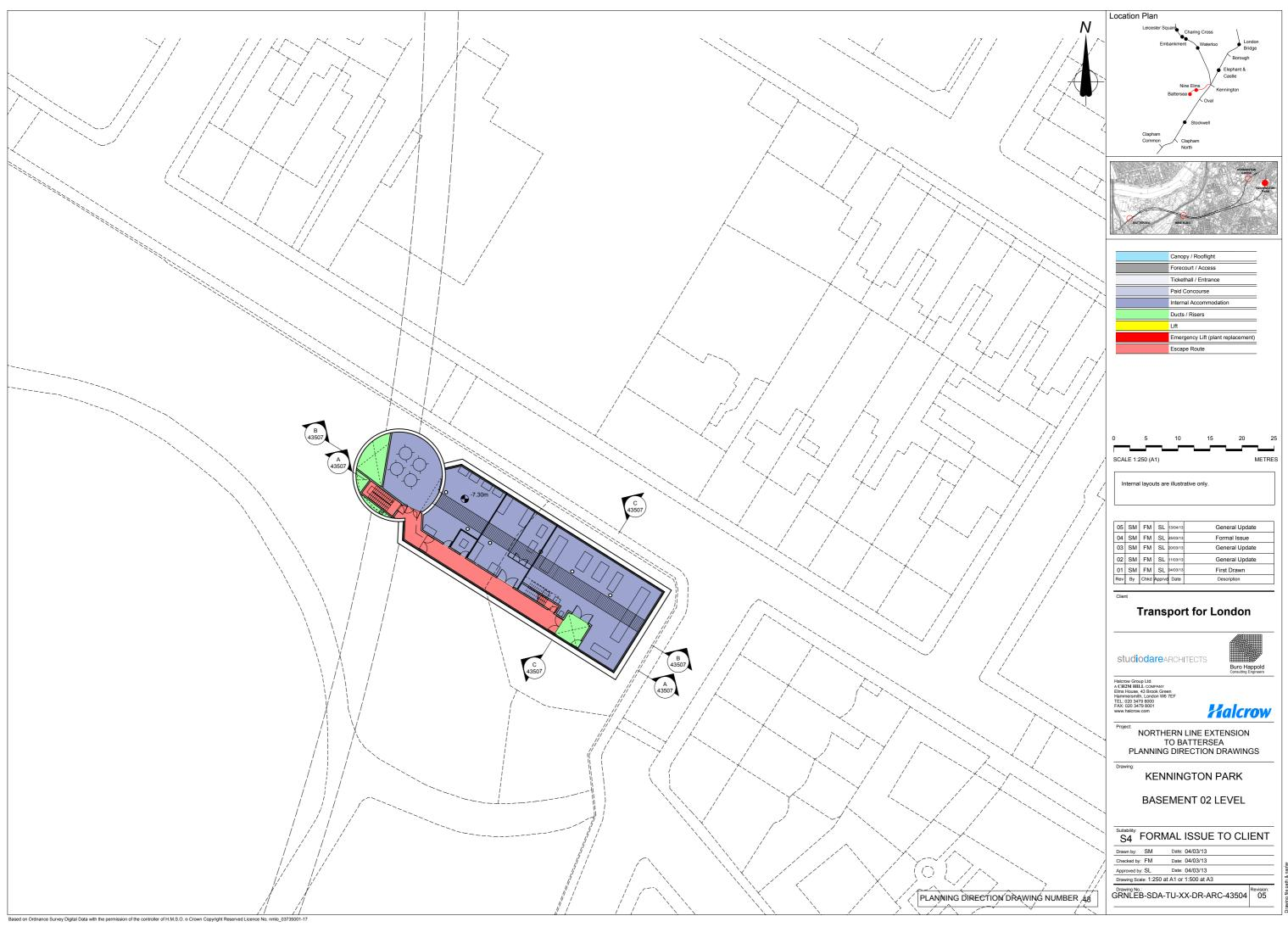
Drawing Scale: 1:100 @ A1 or 1:200 @ A3
Drawing No.:
1453-KP-F000-XE-01

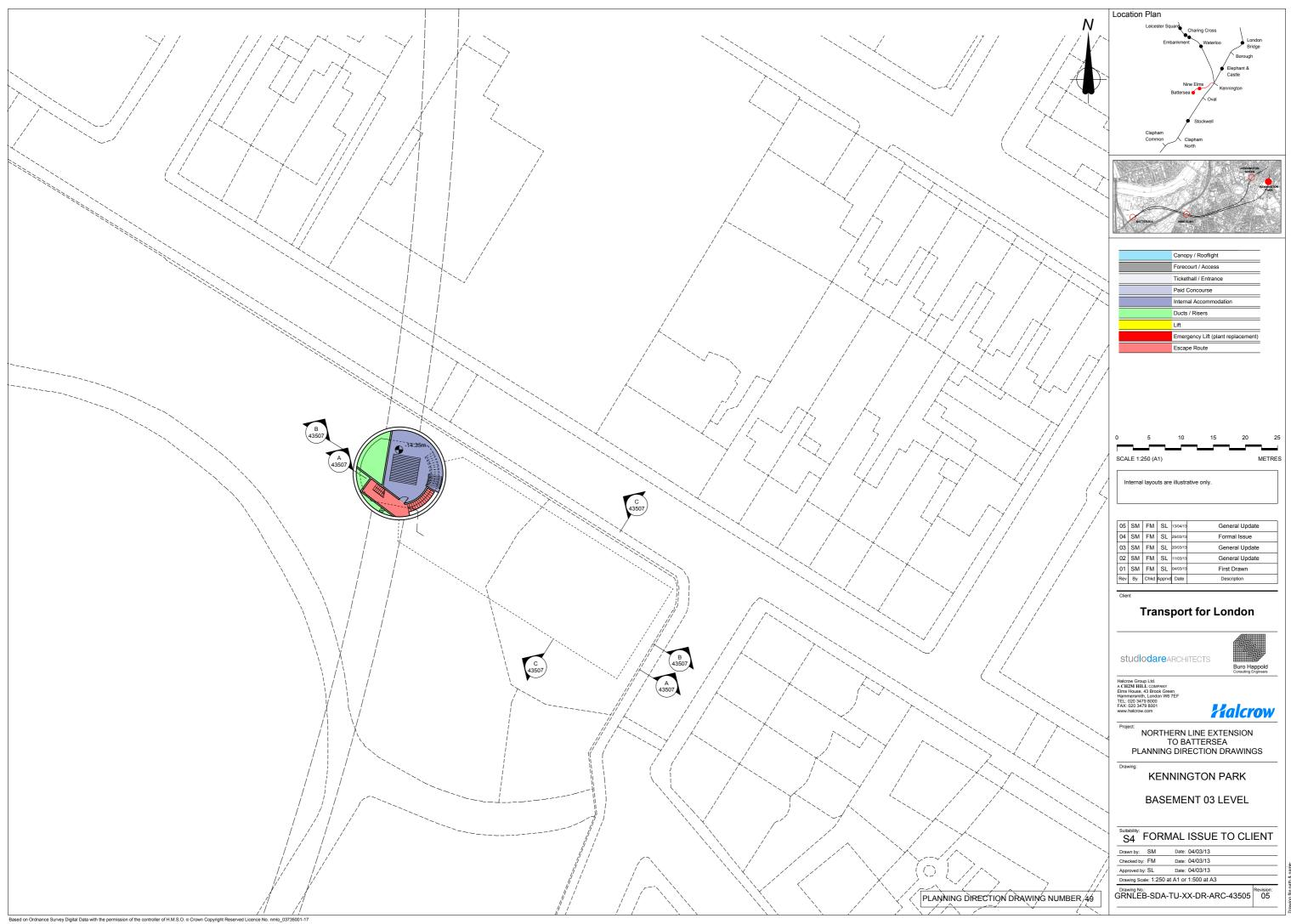
Revision: 04



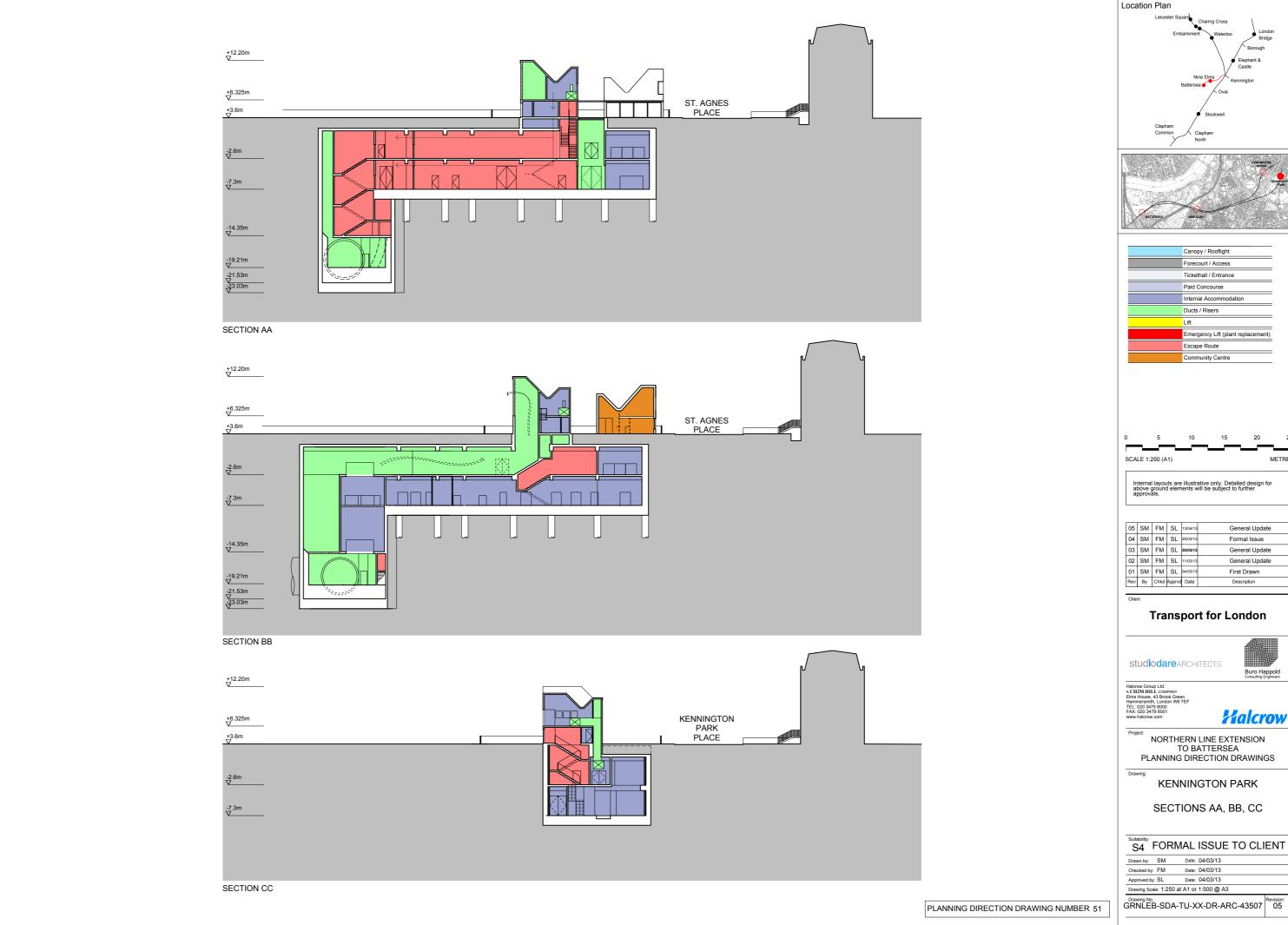
08	LB	KW	KW	02/04/13	Formal Issue
07	KD	KW	KW	25/03/13	Formal Issue
06	KD	KW	KW	15/03/13	Minor Amendments
05	RR	KW	KW	13/03/13	Minor Amendments
04	RR	KW	KW	11/03/13	Planning Direction Drawing Number Amended and Minor Amendments
03	RR	KW	KW	07/03/13	Planning Direction Drawing Number Added
02	RR	KW	KW	04/03/13	Engineering Changes and Minor Amendments
01	RR	KW	KW	27/02/13	Engineering Changes
Rev	Ву	Chkd	App	Date	Description

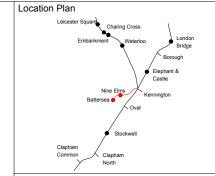
















05	SM	FM	SL	13/04/13	General Update
04	SM	FM	SL	25/03/13	Formal Issue
03	SM	FM	SL	20/03/13	General Update
02	SM	FM	SL	11/03/13	General Update
01	SM	FM	SL	04/03/13	First Drawn
Re	/ Ву	Chkd	Apprvd	Date	Description

Drawn by: SM	Date: 04/03/13	
Checked by: FM	Date: 04/03/13	
Approved by: SL	Date: 04/03/13	
Drawing Scale: 1:250	0 at A1 or 1:500 @ A3	



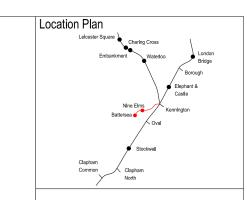
SOUTH ELEVATION

Note: Please refer to PDD No. 56 for detail on landscapin

Materials Key

- 01) London stock brick
- 02 Protruding headers
- 03 Metal mesh
- 04) Pergola screen with climbing plants
- 05 Metal door
- 06) Metal frame window
- 07) Blodlverse sedum roof
- 08 Lattice Brick

PLANNING DIRECTION DRAWING NUMBER 52



0 2 4 6 8 1 SCALE 1:100 (A1) METRE
SCALE 1:200 (A3)

This drawing is for approval save for internal layouts which are illustrative only.

07	KD	ĸw	KW	25/03/13	Formal Issue
06	LB	KW	KW	19/03/13	Minor Amendments
05	RR	ĸw	KW	13/03/13	Minor Amendments
04	RR	KW	KW	11/03/13	Planning Direction Drawing Number Amended
03	RR	KW	KW	07/03/13	Planning Direction Drawing Number Added
02	RR	ĸw	KW	04/03/13	Engineering Changes and Minor Amendments
01	RR	ĸw	KW	27/02/13	Engineering Changes
Rev	Ву	Chkd	App	Date	Description

Transport for London

JOHN MGASLAN + PARTNERS

studiodareARCHITECTS



Halcrow Group Ltd.
A CH2M HILL COMPANY
Elms House, 43 Brook Green
Hammersmith, London W6 7EF
TEL: 020 3479 8000
FAX: 020 3479 8001

Halcrow

NORTHERN LINE EXTENSION TO BATTERSEA PLANNING DIRECTION DRAWINGS

earling:
KENNINGTON PARK HEAD HOUSE
& COMMUNITY CENTRE
PROPOSED
SOUTH ELEVATION

Sultability: S4	FOR	MAL ISSUE TO CLIENT
Drawn by:	WS	Date: 19/02/13
	1011	40/00/40

Checked by: KW Date: 19/02/13

Approved by: HA Date: 19/02/13

Drawing Scale: 1:100 @ A1 or 1:200 @ A3

Drawing No.: 1453-KP-F000-E-01 Revision:

03 Metal mesh

04) Pergola screen with climbing plants

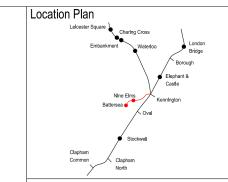
05) Metal door

06 Metal frame window

07) Biodiverse sedum roof

08 Lattice Brick

PLANNING DIRECTION DRAWING NUMBER 53



0	2	4	6	8	10
	E 1:100 (A1)			N	METRES

08	LB	KW	KW	25/03/13	Formal Issue
07	LB	KW	KW	21/03/13	Minor Amendments
06	LB	KW	KW	19/03/13	Minor Amendments
05	RR	KW	KW	13/03/13	Minor Amendments
04	RR	KW	KW	11/03/13	Planning Direction Drawing Number Amended
03	RR	KW	KW	07/03/13	Planning Direction Drawing Number Added
02	RR	KW	KW	04/03/13	Engineering Changes and Minor Amendments
01	RR	KW	ĸw	27/02/13	Engineering Changes
Rev	Ву	Chkd	Арр	Date	Description

Transport for London

JOHN MGASLAN + PARTNERS

studiodareARCHITECTS



Halcrow Group Ltd.
A CH2M HILL COMPANY
Elms House, 43 Brook Green
Hammersmith, London W6 7EF
TEL: 020 3479 8000
FAX: 020 3479 8001

Halcrow

NORTHERN LINE EXTENSION TO BATTERSEA PLANNING DIRECTION DRAWINGS

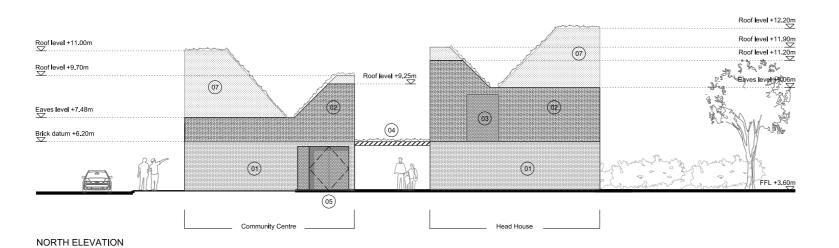
KENNINGTON PARK HEAD HOUSE & COMMUNITY CENTRE PROPOSED WEST ELEVATION

FORMAL ISSUE TO CLIENT

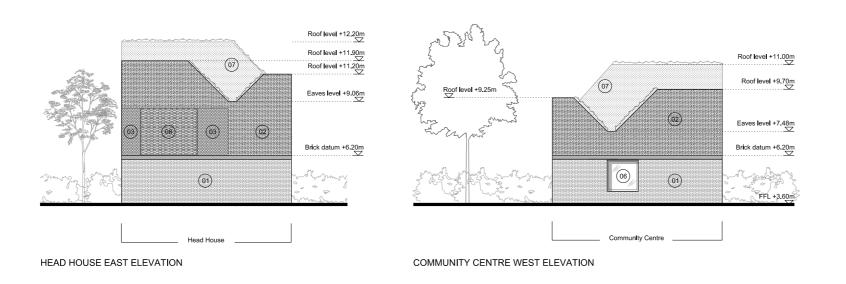
Drawn by:	WS	Date:	19/02/13	
Checked by:	KW	Date:	19/02/13	
Approved by:	НА	Date:	19/02/13	

Drawing No.: 1453-KP-F000-E-02

Revision: 08



8 Roof level +11.00m Roof level +9.70m Brick datum +6.20m FFL +3.60m



PLANNING DIRECTION DRAWING NUMBER 54

Materials Key

01) London stock brick

02 Protruding headers

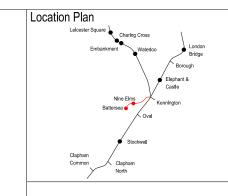
07 Biodiverse sedum roof

(08) Lattice Brick

04) Pergola screen with climbing plants

03) Metal mesh

05 Metal door 06 Metal frame window



0 2 4 6 8 10 SCALE 1:100 (A1) METRES SCALE 1:200 (A3)

This drawing is for approval save for internal layouts which are illustrative only.

07	KD	KW	KW	25/03/13	Formal Issue
06	LB	KW	KW	19/03/13	Minor Amendments
05	RR	KW	KW	13/03/13	Minor Amendments
04	RR	KW	KW	11/03/13	Planning Direction Drawing Number Amended
03	RR	KW	KW	07/03/13	Planning Direction Drawing Number Added
02	RR	KW	KW	04/03/13	Engineering Changes and Minor Amendments
01	RR	KW	KW	27/02/13	Engineering Changes
Rev	Ву	Chkd	Арр	Date	Description

Cllen

Transport for London

JOHN MGASLAN + PARTNERS

studiodareARCHITECTS



Halcrow Group Ltd.
A CH2M HILL COMPANY
Elms House, 43 Brook Green
Hammersmith, London W6 7E
TEL: 020 3479 8000
FAX: 020 3479 8001

Note: Please refer to PDD No. 56 for detail on landscaping

Halcrow

NORTHERN LINE EXTENSION TO BATTERSEA PLANNING DIRECTION DRAWINGS

KENNINGTON PARK HEAD HOUSE & COMMUNITY CENTRE PROPOSED ELEVATIONS

Sultability: S4	FOR	MAL ISSUE TO CLIENT
Drawn by:	WS	Date: 19/02/13

Drawn by:	WS	Date:	19/02/13	
Checked by:	KW	Date:	19/02/13	
Approved by:	HA	Date:	19/02/13	
Drawing Scale	1:100	@ A1 or 1:2	.00 @ A3	

Drawing No.: 1453-KP-F000-E-03 Drawing Ille path & name : -User and Plot Date

Revision:

EAST ELEVATION





This drawing is illustrative only.



11	ΥT	KW	НА	02/04/13	Formal Issue to client, minor amendments	
10	ΥT	KW	НА	27/03/13	Formal issue to client	
09	ΥT	KW	НА	25/03/13	Formal issue	
08	ΥT	KW	НА	21/03/13	Minor Amendments	
07	ΥT	KW	НА	18/03/13	Minor Amendments	
06	ΥT	KW	НА	13/03/13	Minor Amendments	
05	ΥT	KW	НА	11/03/13	Planning direction drawing number amende mlnor changes	
04	YT	KW	НА	07/03/13	Planning direction drawing number added	
03	ΥT	KW	НА	04/03/13	Engineering changes and minor amendmen	
02	YT	KW	НА	27/02/13	Draft	
01	YT	KW	НА	21/02/13	Draft	
00	ΥT	KW	НА	19/02/13	Draft	
Rev	Ву	Chkd	Арр	Date	Description	

Client

Transport for London

JOHN MGASLAN + PARTNERS

studiodareARCHITECTS



Halcrow Group Ltd. A CH2M HILL COMPANY Elms House, 43 Brook Green Hammersmith, London W6 7EF TEL: 020 3479 8000 FAX: 020 3479 8001 www.halcrow.com

Halcrow

NORTHERN LINE EXTENSION
TO BATTERSEA
PLANNING DIRECTION DRAWINGS

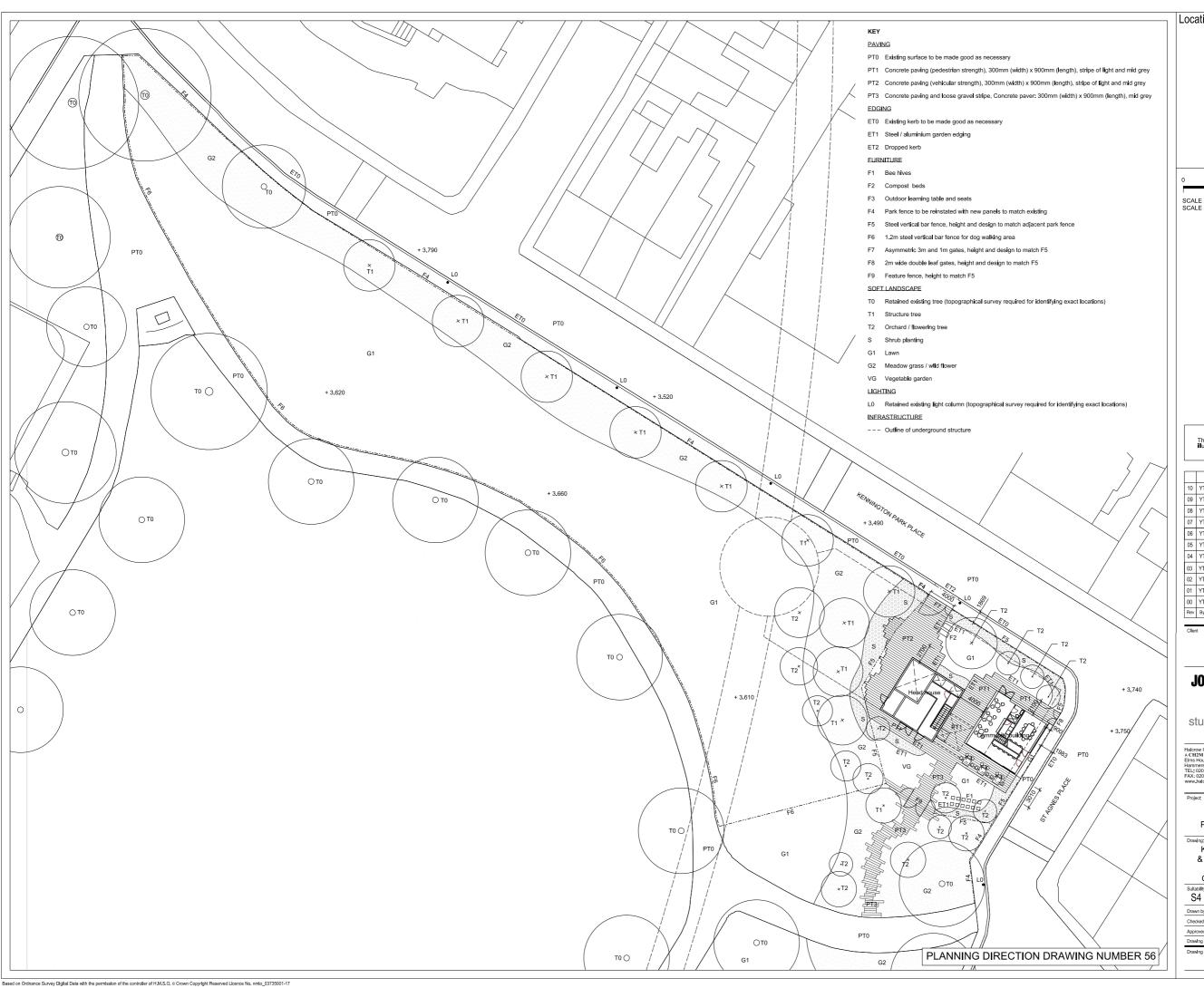
KENNINGTON PARK HEAD HOUSE & COMMUNITY CENTRE PROPOSED LANDSCAPE MASTERPLAN

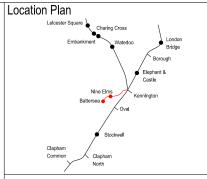
Suitability: S4	FORM	MAL ISSUE TO CLIENT	
Trawn his	WS	Date: 19/02/13	

Drawn by:	WS	Date:	19/02/13	
Checked by:	KW	Date:	19/02/13	
Approved by:	HA	Date:	19/02/13	
Drawing Scale	1:250 (@ A1 or 1:5	600 @ A3	

Drawing No.: 1453-KP-G710-P-00

D-P-00 Revision









10	ΥT	KW	НА	02/04/13	Formal issue to client, minor amendments	
09	ΥT	KW	НА	27/03/13	Formal issue to client	
08	ΥT	KW	НА	25/03/13	Formal issue	
07	ΥT	KW	НА	18/03/13	Minor changes	
06	ΥT	KW	НА	13/03/13	Minor changes	
05	ΥT	KW	НА	11/03/13	Planning direction drawing number amended minor changes	
04	ΥT	KW	НА	07/03/13	Planning direction drawing number added	
03	ΥT	KW	НА	04/03/13	Engineering changes and minor amendments	
02	ΥT	KW	НА	27/0213	Draft	
01	ΥT	KW	НА	21/02/13	Draft	
00	ΥT	KW	НА	19/02/13	Draft	
Rev	Ву	Chkd	Арр	Date	Description	

Transport for London

JOHN MCASLAN + PARTNERS

studiodareARCHITECTS



Halcrow Group Ltd.
A CH2M HILL COMPANY
Elms House, 43 Brook Green
Hammersmith, London W6 7EF
TEL: 020 3479 8000
FAX: 020 3479 8001

Halcrow

NORTHERN LINE EXTENSION TO BATTERSEA
PLANNING DIRECTION DRAWINGS

KENNINGTON PARK HEAD HOUSE & COMMUNITY CENTRE PROPOSED PUBLIC REALM GENERAL ARRANGEMENT PLAN

Sultability:			
S4	FORMAI	ISSUE T	O CLIENT

Drawn by:	WS	Date:	19/02/13	
Checked by:	KW	Date:	19/02/13	
Approved by:	HA	Date:	19/02/13	

1453-KP-G710-P-01

10